weather guard.

VAN EQUIPMENT



FOR FULL SIZE AND MINI VANS, SPRINTER VANS CUBE VANS, WALK-IN VANS AND WORK TRAILERS

ATTENTION!!!

COMMERCIAL VAN U

ARE YOU CONSIDERING A NEW FORD OR CHEV



FORD CUSTOMERS:

RECEIVE A \$1,200.00 UPFIT REIMBURSEMENT

THROUGH THE
FORD COMMERCIAL
CONNECTION PROGRAM

Program not available in all areas. See your Ford dealer for complete details.





Fleet and Commercial

CHEVROLET/GMC CUSTOMERS:

RECEIVE UP TO \$900.00 UPFIT

THROUGH THE
CHEVROLET/GMC
"OPTION B"
UPFIT PROGRAM

Program not available in all areas. See your Chevrolet/GMC dealer for complete details



weather guard.

THE PROFESSIONALS' CHOICE FOR COMMERCIAL VAN EQUIPMENT

TABLE OF CONTENTS

SERS ROLET/GMC VAN?

HERE'S HOW IT WORKS

Before you take delivery of your new FORD or CHEVROLET/GMC Van, contact your local WEATHER GUARD® product distributor to select the equipment or equipment package that fits your exact needs. Bring in the equipment quote to your FORD or CHEVROLET/GMC dealer. The dealer will add the cost of the equipment to the price of your van and deduct the available reimbursement through the FORD COMMERCIAL CONNECTION PROGRAM or the CHEVROLET/GMC "OPTION B" UPFIT REIMBURSEMENT PRO-GRAM. The dealer will arrange the upfitting of the equipment and you'll be ready to go.

All WEATHER GUARD equipment qualifies for the FORD and the CHEVROLET/GMC Programs as does other equipment available from your local upfitter. Remember!! You must be a commercial customer and you must notify your dealer prior to delivery to qualify for either of these programs.

For more information about the FORD COMMERCIAL CONNECTION PROGRAM or the CHEVROLET/GMC "OPTION B" UPFIT PROGRAM for commercial customers call: 1-800-456-7865

FULL SIZE VAN INTERIORS - CHEVY/GMC	4 - 5	
FULL SIZE VAN INTERIORS - FORD	6 - 7	
FULL SIZE VAN INTERIORS - DODGE	8 - 9	
MINI VAN INTERIORS - ASTRO	10 - 11	
SPRINTER VAN INTERIORS	12 - 13	
CUBE VAN INTERIORS - WALK-IN VANS	14 - 15	
VAN SHELVING	16 - 17	
VAN SHELF ACCESSORIES	18 - 19	
WELDED SHELVES/ACCESSORIES	20 - 21	
CABINETS AND DRAWER UNITS	22 -23	
FILE BOXES/TANK HOLDERS/SPOOL RACK	24	
WINDOW SCREENS/FLOOR MATS	25	
BULKHEAD PANELS/STABILIZER KITS	26 - 28	
FULL SIZE BULKHEAD/ACCESSORIES	29	
VAN RACK FITTING GUIDE	30	
EZ-GLIDE™ SYSTEM DROP DOWN RACK	31 - 33	
ALUMINUM QUICK CLAMP RACKS	34 - 35	
ALL-PURPOSE RACKS	36 - 37	
VAN RACK ACCESSORIES	38	
SAFARI RACK	39	
PACK RAT® DRAWER UNITS	40 - 41	
ITEMIZER® DRAWER UNITS-ALUMINUM	42	
BED RAT® SLIDING PLATFORMS	43	

weather guard.

CHEVROLET EXPRESS GMC SAVANA

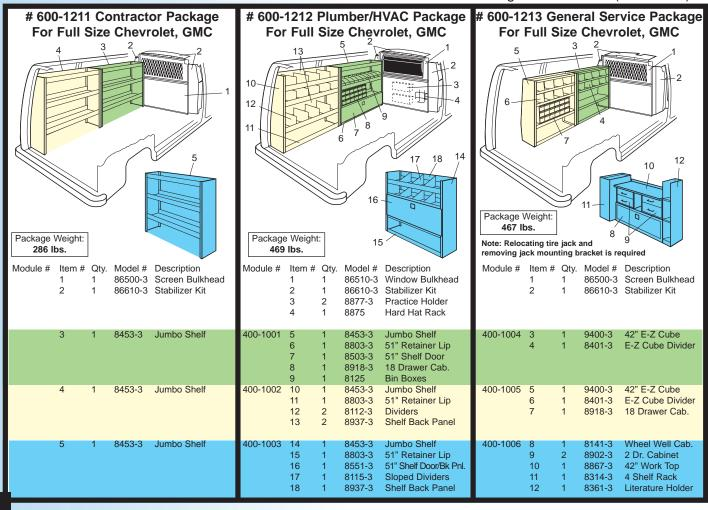
Full Size Van Interiors



Above: Model 600-1212 Van Package for Plumber/HVAC Contractors is shown installed in a full size Chevy Van.

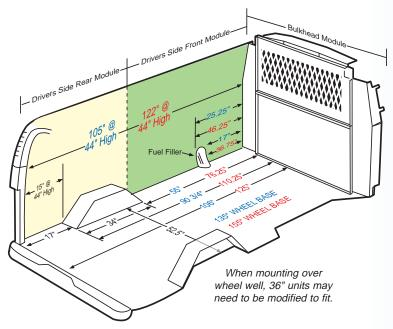
We have put together a variety of prepackaged interiors specifically designed for the Chevy Express and GMC Savana full size vans.

- Shows how different components work together.
- Tailors the van equipment to the specific needs of individual tradesmen.
- Allows for a modular approach to van interiors.
- Modules are designed so that a module from one prepackaged interior may be interchanged with the same color banded module from another interior.
- Modules within each color band may be interchanged freely.
- Four basic modules are:
 - Bulkhead & stabilizer module (White Band)
 - 2. Driver side front module (Green Band)
 - 3. Driver side rear module (Yellow Band)
 - 4. Passenger side module (Blue Band)



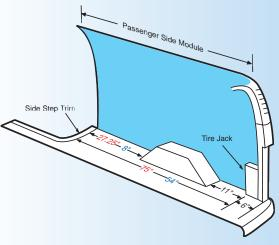
weather quard.

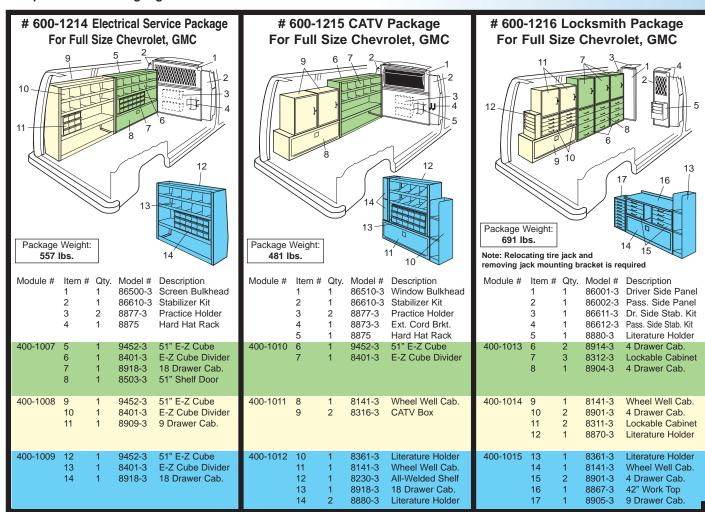
FITTING GUIDE



Note: Do not interfere with movement range of the seat belt when installing equipment.

When selecting your vehicle equipment, please keep in mind that the weight of the vehicle combined with the total weight of the equipment package must be within the vehicle manufacturer's completed vehicle weight guidelines. The dimensions shown in this guide refer to the 2003 model year full size Chevy Express / GMC Savana. Dimensions printed in blue refer to the 135" wheel base vans, dimensions printed in red refer to the 155" wheel base vans. Dimensions printed in black are common to both. You should always measure your van carefully to make sure the equipment you choose will fit properly.





FORD ECONOLINE VAN

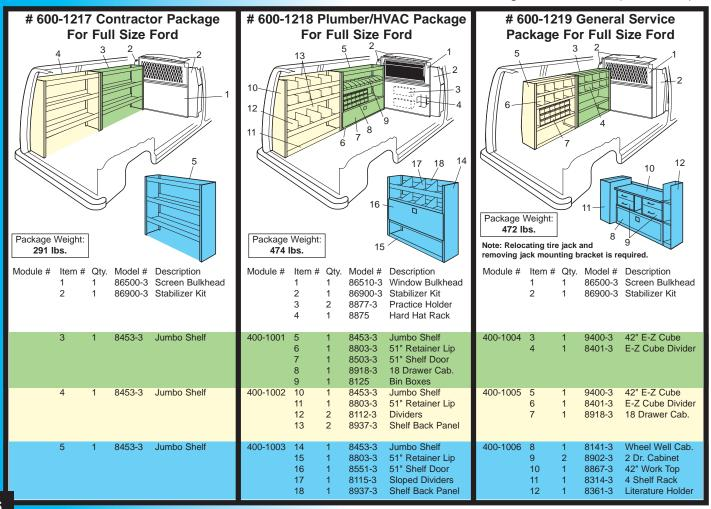
Full Size Van Interiors



Above: Model 600-1219 Van Package for General Service Contractors is shown installed in a full size Ford Econoline Van.

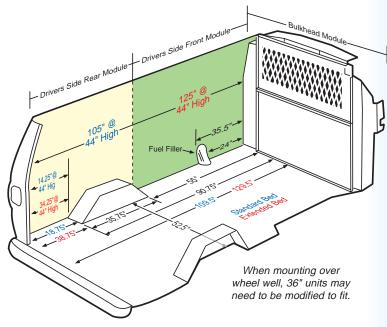
We have put together a variety of prepackaged interiors specifically designed for the Ford Econoline full size vans.

- Shows how different components work together.
- Tailors the van equipment to the specific needs of individual tradesmen.
- Allows for a modular approach to van interiors.
- Modules are designed so that a module from one prepackaged interior may be interchanged with the same color banded module from another interior.
- Modules within each color band may be interchanged freely.
- Four basic modules are:
 - Bulkhead & stabilizer module (White Band)
 - 2. Driver side front module (Green Band)
 - 3. Driver side rear module (Yellow Band)
 - 4. Passenger side module (Blue Band)



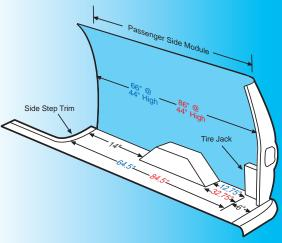
weather quard.

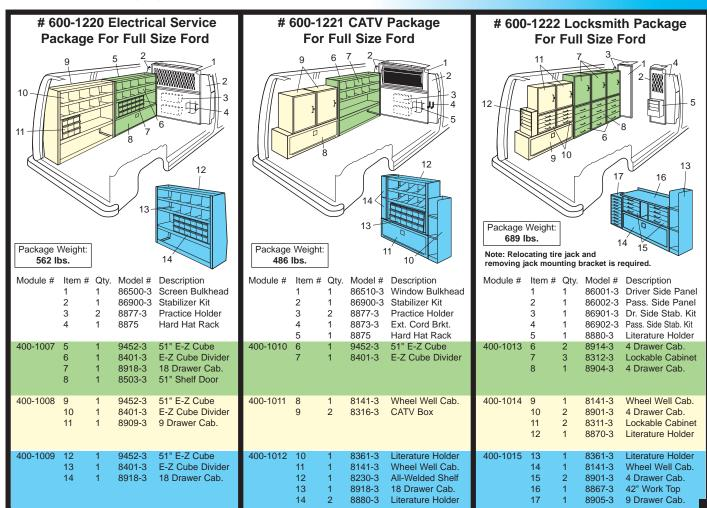
FITTING GUIDE



Note: Do not interfere with movement range of the seat belt when installing equipment.

When selecting your vehicle equipment, please keep in mind that the weight of the vehicle combined with the total weight of the equipment package must be within the vehicle manufacturer's completed vehicle weight guidelines. The dimensions shown in this guide refer to the 2003 model year full size Ford Econoline vans. Dimensions printed in blue refer to standard wheel base vans, dimensions printed in red refer to extended wheel base vans. Dimensions printed in black are common to both. You should always measure your van carefully to make sure the equipment you choose will fit properly.





DODGE RAM VAN

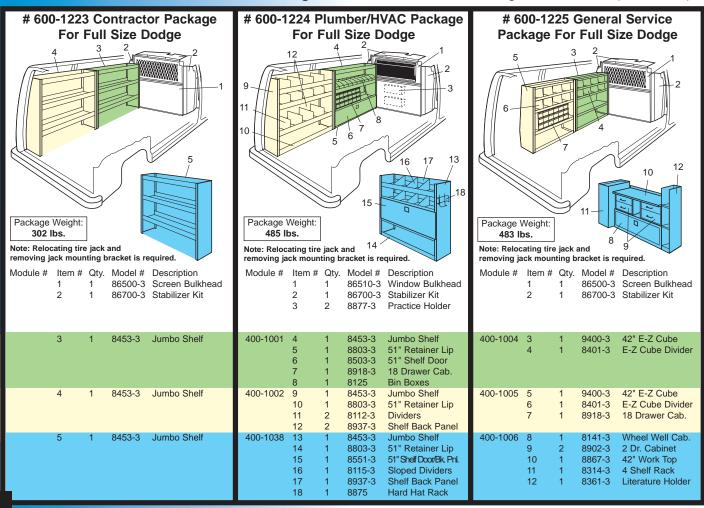
Full Size Van Interiors



Above: Model 600-1226 Van Package for Electrical Service Contractors is shown installed in a full size Dodge Ram Van.

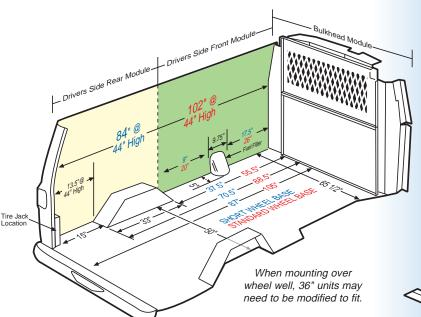
We have put together a variety of prepackaged interiors specifically designed for the Dodge Ram full size vans.

- Shows how different components work together.
- Tailors the van equipment to the specific needs of individual tradesmen.
- Allows for a modular approach to van interiors.
- Modules are designed so that a module from one prepackaged interior may be interchanged with the same color banded module from another interior.
- Modules within each color band may be interchanged freely.
- Four basic modules are:
 - Bulkhead & stabilizer module (White Band)
 - 2. Driver side front module (Green Band)
 - 3. Driver side rear module (Yellow Band)
 - 4. Passenger side module (Blue Band)



weather guard.

FITTING GUIDE



The dimensions shown in this guide refer to the 2003 model year full size Dodge Ram vans. Dimensions printed in blue refer to short wheel base vans, dimensions printed in red refer to standard wheel base vans. Dimensions printed in black are common to both. You should always measure your van carefully to make sure the equipment you choose will fit properly.

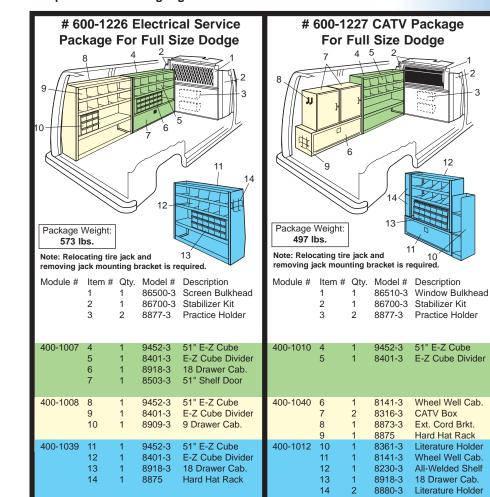
Passenger Side Module

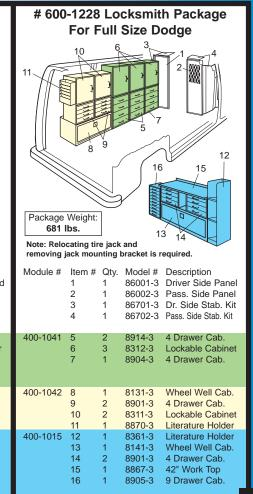
47.5° @
44° High

65.5° @
44° High

Note: Do not interfere with movement range of the seat belt when installing equipment.

When selecting your vehicle equipment, please keep in mind that the weight of the vehicle combined with the total weight of the equipment package must be within the vehicle manufacturer's completed vehicle weight guidelines.





CHEVY ASTRO GMC SAFARI

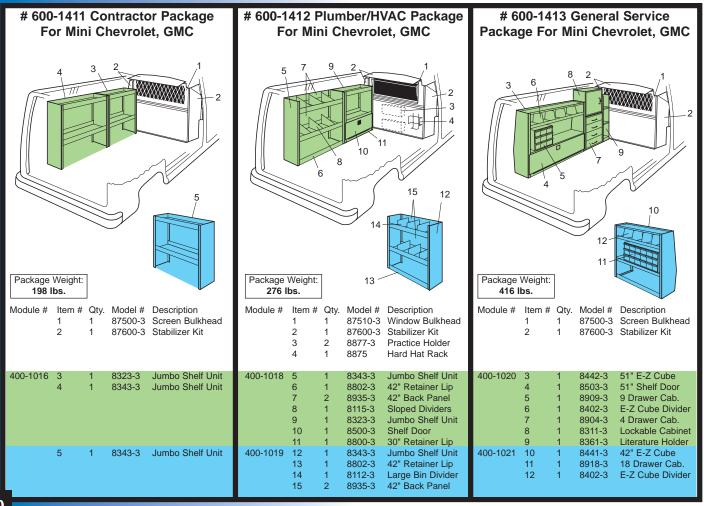


Above: Model 600-1415 Van Package for CATV Contractors is shown installed in a Chevy Astro Van.

Mini Van Interiors

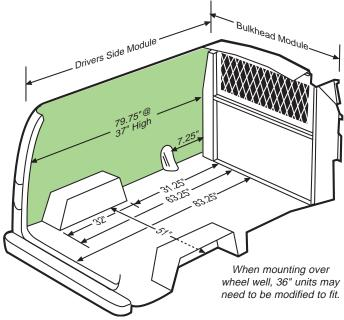
We have put together a variety of prepackaged interiors specifically designed for the Chevy Astro and GMC Safari mini vans.

- Shows how different components work together.
- Tailors the van equipment to the specific needs of individual tradesmen.
- Allows for a modular approach to van interiors.
- Modules are designed so that a module from one prepackaged interior may be interchanged with the same color banded module from another interior.
- Modules within each color band may be interchanged freely.
- · Three basic modules are:
 - 1.Bulkhead & stabilizer module (White Band)
 - 2. Driver side module (Green Band)
 - 3. Passenger side module (Blue Band)



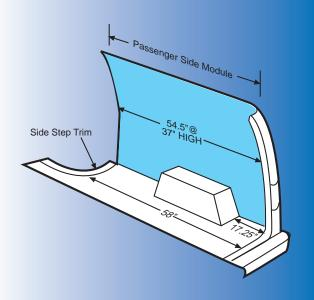
weather quard.

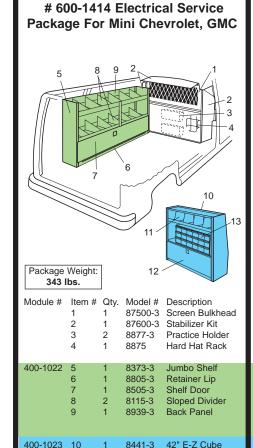
FITTING GUIDE



Note: Do not interfere with movement range of the seat belt when installing equipment.

When selecting your vehicle equipment, please keep in mind that the weight of the vehicle combined with the total weight of the equipment package must be within the vehicle manufacturer's completed vehicle weight guidelines. The dimensions shown in this guide refer to the 2003 model year Chevy Astro and GMC Safari Mini Vans. You should always measure your van carefully to make sure the equipment you choose will fit properly.





8402-3

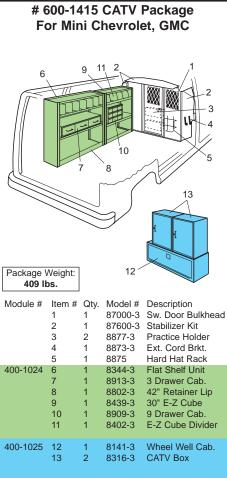
8502-3

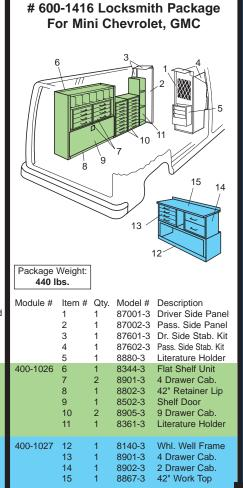
12

E-Z Cube Divider

18 Drawer Cab.

Shelf Door





SPRINTER VAN

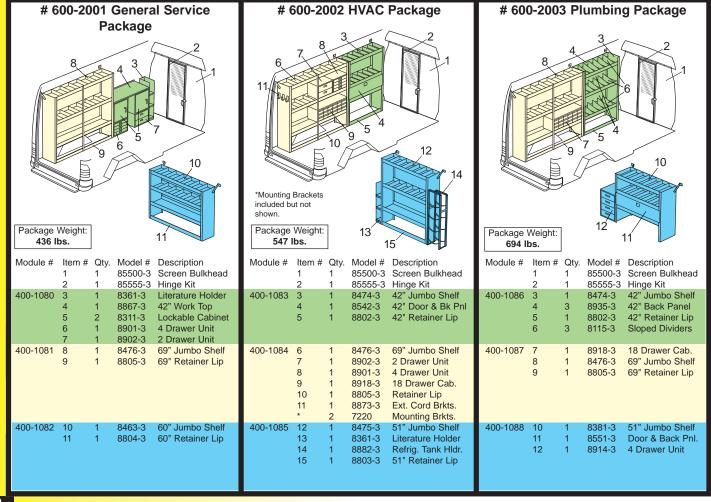
Sprinter Van Interiors



Above: Model 600-2005 Van Package for Electrical Contractors is shown installed in a Sprinter Van.

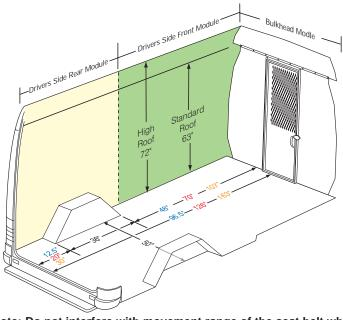
We have put together a variety of prepackaged interiors based on a 140" wheel base, high roof Sprinter van body. If you have a different wheel base van, please refer to fitting guide.

- Shows how different modules and components work together.
- Tailors the Sprinter van equipment to the specific needs of individual tradesmen.
- Allows for a modular approach to Sprinter van interiors.
- Modules are designed so that a module from one Sprinter van interior may be interchanged with the same color banded module from another sprinter van interior.
- Four basic modules are:
 - 1. Bulkhead module
 - 2. Driver side front module (Green Band)
 - 3. Driver side rear module (Yellow Band)
 - 4. Passenger side module (Blue Band)



weather quard.

FITTING GUIDE

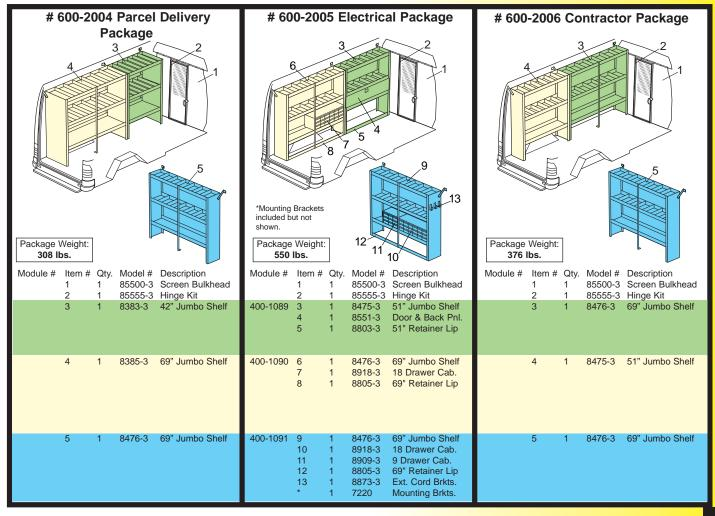


Note: Do not interfere with movement range of the seat belt when installing equipment.

When selecting your vehicle equipment, please keep in mind that the weight of the vehicle combined with the total weight of the equipment package must be within the vehicle manufacturer's completed vehicle weight guidelines. The dimensions shown in this guide refer to the 2003 model year Sprinter vans. Dimensions printed in blue refer to 118" wheel base vans, dimensions printed in red refer to the 140" wheel base vans and dimensions printed in orange refer to the 158" wheel base vans. Dimensions printed in black are common to all. You should always measure your van carefully to make sure the equipment you choose will fit properly.

e will fit properly.

Passenger Side Module



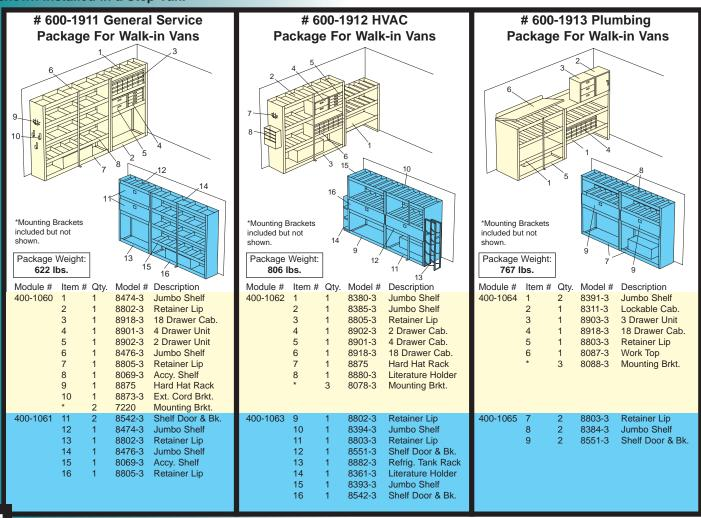
WALK-IN VANS, STEP VANS & TRAILERS

Above: Model 600-1913 Van Package for Plumbing Contractors is shown installed in a Step Van.

Cube Van Interiors

We have put together a variety of prepackaged interiors based on a standard 10' cube van body.

- Shows how different components work together.
- Tailors the cube van equipment to the specific needs of individual tradesmen.
- Allows for a modular approach to cube van interiors.
- Modules are designed so that a module from one cube van interior may be interchanged with the same color banded module from another cube van interior.
- Modules within each color band may be interchanged freely.
- · Two basic modules are:
 - 1. Driver side module (Yellow Band)
 - 2. Passenger side module (Blue Band)

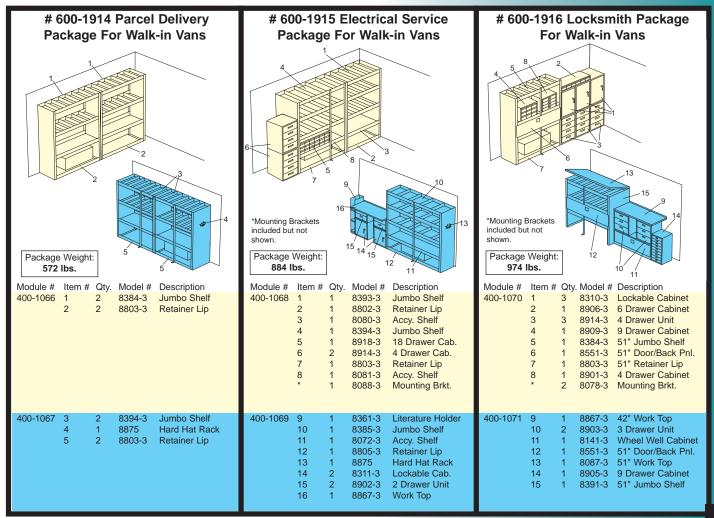


weather guard.

FITTING GUIDE

- All van packages shown are designed to fit a 10' Cube Van Body.
- Any size van body can be outfitted with the variety of WEATHER GUARD® van shelving that is offered below.
- You should always measure your van carefully to make sure the equipment you choose will fit properly.
- When selecting your vehicle equipment, please keep in mind that in order to prevent overloading, the weight of the vehicle combined with the total weight of the equipment package must be within the vehicle manufacturer's completed vehicle weight guidelines.





VAN SHELVING

weather guard.

Units are shipped knocked-down and do require some assembly. Constructed of 18 gauge steel and finished with the WEATHER GUARD® Bright White powder coat finish that brightens up the interior of the van for better visibility and it is easy to keep clean.



Above: Jumbo Shelf Unit installed in a mini van.

Note: Shelf center support legs like the ones shown above are included with all 51 1/4"L x 24"D shelf units, and all 60 1/4"L and 69 1/4"L shelf units.

Accessory shelf center support legs may be necessary when carrying extra heavy loads on shelving (see page 19 for ordering information).



Above: New Jumbo Cube Van Shelving installed in a step van, Also shown is an accessory shelf work top.



FOR FULL SIZE VANS -43¾" high units.

Model No.	Height	Length	Depth	Shelves	Dividers	Ship Wt.
8423-3	43¾"	30¼"	14"	3	12	56 lbs.
8433-3	43¾"	36¼"	14"	3	12	61 lbs.
8443-3	43¾"	421/4"	14"	3	12	66 lbs.
8453-3	43¾"	51¼"	14"	3	12	73 lbs.
8463-3	43¾"	60¼"	14"	3	12	88 lbs.
8473-3	43¾"	69¼"	14"	3	12	97 lbs.

FOR MINI VANS -37" high units.

Model No.	<u>Height</u>	Length	Depth	Shelves	Dividers	Ship Wt.
8323-3	37"	301/4"	14"	2	6	40 lbs.
8333-3	37"	36¼"	14"	2	6	44 lbs.
8343-3	37"	42¼"	14"	2	6	47 lbs.
8353-3	37"	51¼"	14"	2	6	53 lbs.
8363-3	37"	601/4"	14"	2	6	66 lbs.
8373-3	37"	69¼"	14"	2	6	71 lbs.

FOR WALK-IN STYLE VANS -43¾" high units.

Model No.	<u>Height</u>	<u>Length</u>	<u>Depth</u>	<u>Shelves</u>	<u>Dividers</u>	Ship Wt.
8380-3	43¾"	42 ¹ / ₄ "	18"	3	12	88 lbs.
8381-3	43¾"	51¼"	18"	3	12	94 lbs.
8382-3	43¾"	691/4"	18"	3	12	127 lbs.
8390-3	43¾"	421/4"	24"	3	12	128 lbs.
8391-3	43¾"	51¼"	24"	3	12	158 lbs.
8392-3	43¾"	691/4"	24"	3	12	194 lbs.

FOR WALK-IN STYLE VANS -59½" high units.

				_		
Model No.	<u>Height</u>	<u>Length</u>	Depth	Shelves	Dividers	Ship Wt.
8474-3	59 ½"	421/4"	14"	3	12	75 lbs.
8475-3	59½"	51¼"	14"	3	12	85 lbs.
8476-3	59½"	69¼"	14"	3	12	112 lbs.
8383-3	59½"	421/4"	18"	3	12	94 lbs.
8384-3	59½"	51¼"	18"	3	12	100 lbs.
8385-3	59½"	69¼"	18"	3	12	135 lbs.
8393-3	59½"	421/4"	24"	3	12	156 lbs.
8394-3	59½"	51 ¹ / ₄ "	24"	3	12	171 lbs.
8395-3	59½"	691/4"	24"	3	12	207 lbs.

VAN SHELVING





EASY TO ASSEMBLE INTERLOCKING END PANELS

All van shelves will interlock with the bayonet type clips located in the end panels. Shelf units can be quickly assembled without hardware by a single person. Once shelf spacing is determined, bolts can be installed into prepunched holes and tightened into place.



Above: Standard Shelf Unit installed in a mini van. Also shown are accessory bin boxes.



Above: Flat Shelf Unit and Rack Unit installed in a full size van. Also shown are accessory Flat Shelf Bin Dividers, a Retainer Lip and a Drawer Unit.



panels are prepunched for easy attachment of accessories.

WEATHER GUARD® Equipment-Your assurance of quality van equipment.

STANDARD SHELF UNITS

Model No.	<u>Height</u>	<u>Length</u>	<u>Depth</u>	<u>Shelves</u>	<u>Dividers</u>	Ship Wt.
8335-3	23½"	361/4"	14"	2	6	39 lbs.
8365-3	23½"	60¼"	14"	2	6	56 lbs.
8320-3	30¼"	30¼"	14"	2	6	38 lbs.
8332-3	30¼"	36¼"	14"	2	6	42 lbs.
8342-3	30¼"	421/4"	14"	2	6	45 lbs.
8352-3	30¼"	51¼"	14"	2	6	51 lbs.
8362-3	30¼"	60¼"	14"	2	6	61 lbs.
8372-3	30 ¼"	69¼"	14"	2	6	66 lbs.

FLAT SHELF UNITS (14 gauge steel shelves)

Flat shelf unit shelves feature a 1" lip

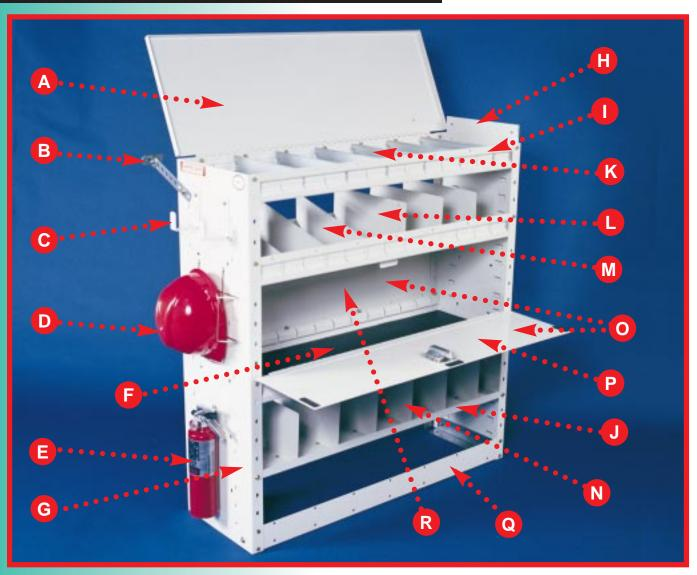
Model No.	<u>Height</u>	Length	<u>Depth</u>	Shelves	Dividers	Ship Wt.
8324-3	37"	301/4"	14"	3	6	54 lbs.
8334-3	37"	36¼"	14"	3	6	58 lbs.
8344-3	37"	42¼"	14"	3	6	71 lbs.
8354-3	37"	51¼"	14"	3	6	80 lbs.
8444-3	43¾"	42¼"	14"	4	12	85 lbs.
8454-3	43¾"	51¼"	14"	4	12	96 lbs.

RACK UNITS

Rack Unit shelves featurea 1" lip

Model No.	Height	Length	Depth	Shelves	Ship Wt.
8314-3	301/4"	18"	12%"	4	22 lbs.
8415-3	43¾"	18"	12%"	5	26 lbs.

VAN SHELF ACCESSORIES Weather quard.



SHELF WORK COVER for 14" Deep Shelf Units

Sixteen gauge steel hinged shelf cover mounts to top of shelf units. Doubles as a handy area for light repair and assembly.

<u>Model</u>	<u>Used For</u>	Ship Wt.
8220-3	30¼"L x 14"D Shelf Units	12 lbs.
8236-3	361/L x 14"D Shelf Units	13 lbs.
8242-3	421/L x 14"D Shelf Units	15 lbs.
8251-3	51¼"L x 14"D Shelf Units	17 lbs.
8260-3	60¼"L x 14"D Shelf Units	19 lbs.
8269-3	69¼"L x 14"D Shelf Units	24 lbs.

SHELF WORK COVER & BACK for 24" Deep Shelf Units

Model	<u>Used For</u>	Ship Wt.
8086-3	42½"L x 24"D Shelf Units	35 lbs.
8087-3	51½"L x 24"D Shelf Units	41 lbs.

T-MOUNTING BRACKET (pair) Provides secure shelf mounting. Model 7601 Ship Wt. 1 lb.

EXTENSION CORD BRACKETS Model 8873-3 shipped 3 per carton.Ship Wt. 2 lbs.

HARD HAT RACK Fits any size hat.

Model 8875Ship Wt. 2 lbs.

FIRE EXTINGUISHER With mounting bracket.

Model 8866 Ship Wt. 6 lbs.

SHELF MAT (trim to fit) For lining shelves.

Model 8841 ... 131/4"W x 150"LShip Wt. 1 lb.

MOUNTING SPACERS (not shown-qty. 50)

For filling in space between floor ribs. Fits around bolts for a tight installation.

Model 7604..... Ship Wt. 2 lbs.



WORK TOP For mounting to top of cabinets

Model 8867-3 42%"L x 18"D.....Ship Wt. 17 lbs.

Model 8869-3 36%"L x 18"D.....Ship Wt. 15 lbs.



BIN BOXES (cardboard) For small items. 25 per carton.

Model 8125 13"L x 5"W x 7"H...Ship Wt. 11 lbs.

END PANELS (shipped in pairs) Create your own shelf units with end panels and shelves listed below Model Ship Wt. Size 14" D x 23½" H 8957-3 15 lbs. 14" D x 30¼" H 8958-3 17 lbs. 21 lbs. 8345-3 14" D x 37" H 8959-3 14" D x 43¾" H 23 lbs. 8964-3 14" D x 59½" H 32 lbs. 18" D x 43¾" H 28 lbs. 8960-3 18"D x 59½" H 8961-3 38 lbs. 24"D x 43¾" H 8962-3 37 lbs.

H STACKING BRACKET Allows shelf units to be stacked.

24"D x 59½" H

8963-3

Model 8116-3Ship Wt. 4 lbs.

48 lbs.

EXTRA SHELF - 3" LIP

	inch on-center divider slots (Includes	
<u>Model</u>	<u>Size</u>	Ship Wt.
8030-3	3 14" D x 30¼" L	13 lbs.
8036-3	3 14" D x 36¼" L	14 lbs.
8042-3	3 14" D x 42¼" L	17 lbs.
8051-3	3 14" D x 51¼" L	20 lbs.
8060-3	3 14" D x 60¼" L	22 lbs.
8069-3	3 14" D x 69¼" L	24 lbs.
8070-3	3 18" D x 42¼" L	19 lbs.
8071-3	3 18" D x 51¼" L	21 lbs.
8072-3	18" D x 69¼" L	27 lbs.
8080-3	3 24" D x 42¼" L	27 lbs.
8081-3	3 24" D x 51¼" L	34 lbs.
8082-3	3 24" D x 69¼" L	45 lbs.

EXTRA FLAT SHELF - 1" LIP

Allows larger opening between shelves. 1 inch lip can be turned up or down (No dividers included).

<u>Model</u>	Size	Ship Wt.
8810-3	14" D x 30¼" L	14 lbs.
8811-3	14" D x 36¼" L	16 lbs.
8812-3	14" D x 42½" L	17 lbs.
8813-3	14" D x 51¼" L	21 lbs.
8814-3	14" D x 60¼" L	24 lbs.
8815-3	14" D x 69¼" I	27 lbs.

SHORT BIN DIVIDERS (6 per pkg.)

For standard shelves.

Model	<u>Size</u>	Ship Wt.
8114	13½" L x 3" H	Ship Wt. 3 lbs.
8117	17½" L x 3" H	Ship Wt. 4 lbs.
8118	23½" L x 3" H	Ship Wt. 6 lbs.

TALL BIN DIVIDERS (6 per pkg.) For standard shelves.

Model 8112-3Ship Wt. 6 lbs.

SLOPED BIN DIVIDERS (6 per pkg.)

For standard shelves.

13½"L x 2½"H at front, 6½"H at back

Model 8115-3Ship Wt. 4 lbs.

N FLAT SHELF BIN DIVIDERS (6 per pkg.)

For flat shelves.

Model 8113-3 13%"L x 6½"HShip Wt. 7 lbs.

SHELF DOORS & BACK PANELS

Turns any shelf unit into lockable cabinet with locking paddle handle latch and <u>20 gauge steel back panel</u>. Assembly hardware provided.

Model	Used For	Ship Wt.
8530-3	30¼" L shelf units	17 lbs.
8536-3	36¼" L shelf units	20 lbs.
8542-3	42¼" L shelf units	24 lbs.
8551-3	51¼" L shelf units	29 lbs.
8560-3	601/4" L shelf units	33 lbs.
8569-3	69¼" L shelf units	37 lbs.

SHELF DOORS

Turns any shelf unit into lockable cabinet with locking paddle handle latch.

Model	Used For	Ship Wt.
8500-3	301/4" L shelf units	11 lbs.
8501-3	36¼" L shelf units	13 lbs.
8502-3	421/4" L shelf units	17 lbs.
8503-3	51¼" L shelf units	20 lbs.
8504-3	601/4" L shelf units	23 lbs.
8505-3	69¼" L shelf units	25 lbs.

RETAINER LIPS

Mounts at floor level to prevent materials from rolling into cargo area. Predrilled to accept accessory shelf doors.

Model	Used For	Ship Wt.	
8800-3	301/4" L shelf units	5 lbs.	
8801-3	36¼" L shelf units	5 lbs.	
8802-3	421/4" L shelf units	6 lbs.	
8803-3	511/4" L shelf units	7 lbs.	
8804-3	601/4" L shelf units	7 lbs.	
8805-3	69¼" L shelf units	8 lbs.	

R BACK PANELS

Attaches to back of Shelf Units. Prevents items from falling behind shelves. Made of 20 ga. steel.

DOTHITIC OTT	borning crioives. Wade or 20 ga. stoon.						
Model	Used With	<u>Size</u>	Ship Wt.				
8933-3	301/4" L shelf	29½" L x 14½" H	6 lbs.				
8934-3	36¼" L shelf	35½" L x 14½" H	7 lbs.				
8935-3	421/4" L shelf	41½" L x 14½" H	7 lbs.				
8937-3	51¼" L shelf	50½" L x 14½" H	9 lbs.				
8938-3	601/4" L shelf	59½" L x 14½" H	10 lbs.				
8939-3	69¼" L shelf	68½" L x 14½" H	12 lbs.				

ACCESSORY CABINET MOUNTING KITS

(Not Shown) Allows cabinets to be mounted on shelves with 3" lips.

Model	Used For	Ship Wt.
7220	14" D shelf units	1 lb.
8078-3	18" D shelf units	3 lbs.
8088-3	24" D shelf units	4 lbs.

SHELF CENTER SUPPORTS

(Shipped in pairs, not shown)

All 51%"L x 24"D shelf units, and all 60%"L and 69%"L shelf units include shelf center supports.

Model	Used For	Ship Wt.
8816-3	43¾" H shelf units	5 lbs.
8817-3	59½" H shelf units	12 lbs.

WELDED SHELF UNITS

<u>weather guard.</u>

- Fully arc-welded and no assembly means E-Z to install.
- Set unit in the van and anchor it in place!
- Angled design allows a snug fit to the van side wall.
- Constructed of a combination of 12, 17, 18 and 20 gauge steel, puts the strength where it is most needed.
- Finished with Bright White powder coat Finish.



Stalled in a mini van. Welded Shelf Unit. Above: Model 8140-3 Wheel Well Base Frame

E-Z CUBE FOR FULL SIZE VANS

<u>Model</u>	<u>Height</u>	<u>Length</u>	Depth Top Shelf	Depth Bottom Shelf	No. of Shelves	Ship <u>Wt.</u>
9400-3	43¾"	42"	12%"	14¾"	4	76 lbs.
9452-3	43¾"	51"	12%"	14¾"	4	90 lbs.

E-Z CUBE FOR MINI VANS

<u>Model</u>	<u>Height</u>	<u>Length</u>	Depth Top Shelf	Depth Bottom Shelf	No. of Shelves	Ship <u>Wt.</u>
8439-3	37"	30"	12%"	14¾"	3	54 lbs.
8440-3	37"	36"	12%"	14¾"	3	60 lbs.
8441-3	37"	42"	12%"	14¾"	3	65 lbs.
8442-3	37"	51"	12%"	14¾"	3	74 lbs.

ALL-WELDED SHELF UNIT

- Fully-welded unit can mount to the floor, base units or wheel well units.
- Sloped dividers on 9" centers provide bin space for small parts, supplies.
- Dividers are welded in place.
- Parts cabinets fit nicely under the lower shelf for extra small parts storage.
- Constructed of 20 gauge steel.
- Finished with Bright White powder coat finish.
- No assembly required!

<u>Model</u>	<u>Height</u>	<u>Length</u>	<u>Depth</u>	No. Shelves	Dividers	Ship Wt.
8230-3	30"	36"	12"	3	6	25 lbs.

WHEEL WELL BASE CABINETS

- Designed to fit over the wheel well and provide a flat, sturdy foundation for Shelf Units, Parts Cabinets or Drawer Units.
- Lockable door provides concealed storage.
- Tops are constructed of 14 gauge steel, sides are 17 gauge steel.
- Units are full arc-welded no assembly required!
- · Bolts securely to the floor.
- Top is prepunched for easy installation of Parts Cabinets and Drawer Units.

<u>Model</u>	<u>Height</u>	Length	<u>Depth</u>	Ship Wt.	
8131-3	13¾"	36"	15"	46 lbs.	
8141-3		42%"	15"	49 lbs.	

WHEEL WELL BASE FRAME

- · Same features as the Wheel Well Base Cabinets, except no door.
- Welded-in-place retainer lip holds items in place.
- Fully welded no assembly required.

<u>Model</u>	<u>Height</u>	<u>Length</u>	<u>Depth</u>	Ship Wt.	
8130-3	13¾"	36"	15"	22 lbs.	
8140-3	13¾"	42%"	15"	37 lbs.	

WELDED VAN SHELF ACCESSORIES



E-Z BIN DIVIDERS

Mounts to two middle shelves in full size E-Z Cube. One middle shelf on mini E-Z Cube.

8401-38 DividersShip Wt. 18 lbs. 8402-34 DividersShip Wt. 9 lbs.



PARTS CABINETS



ACCESSORY DOORS

Attaches to E-Z Cube bottom retainer lip.

<u>iviodei</u>	Lengt	n <u>Fits</u>	Snip wt.
8500-3.	29"	8439-3	17 lbs.
8501-3.	35"	8440-3	20 lbs.
8502-3.	41" .	9400-3, 8441	-324 lbs.
8503-3.	50" .	9452-3. 8442	2-328 lbs.

CABINETS AND DRAWER UNITS WEST TO THE CONTROL OF TH



Drawer Units pictured above will require the separate purchase of an Accessory Cabinet Mounting Kit when mounting to shelves with 3" lips (see page 19).

DRAWER UNITS



Parts Cabinets pictured above (except item 15) will require the separate purchase of an Accessory Cabinet Mounting Kit when mounting to shelves with 3" lips (see page 19).

PARTS CABINETS



DOOR TRAY




LOCKABLE CABINETS



*Parts boxes shown with Slide Out Cabinet above are not included and need to be order separately.

PARTS BOXES



DRAWER DIVIDERS

All WEATHER GUARD® Cabinets and Drawer Units are designed with modular van shelving applications in mind. Top and bottom panels have been prepunched so they will easily align with each other and bolt together in many different configurations to fit your storage requirements. All mounting hardware and assembly instructions are included.



CABLE TV CABINETS



LITERATURE HOLDERS



STRONG BOX

CABINETS AND DRAWER UNITS

DRAWER UNITS

<u>Model</u>	Drawers	<u>Height</u>	Width	<u>Depth</u>	Ship Wt.
1 8901-3	3 4	12"	17"	11¾"	33 lbs.
2 8914-3	3 4	24"	17"	18"	54 lbs.
3 8913-3	3 3	5½"	32½"	11¾"	24 lbs.
4 8905-3	3 9	24"	12½"	11¾"	46 lbs.
5 8903-3	3 3	18"	17"	11¾"	36 lbs.
6 8904-3	3 4	24"	17"	11¾"	48 lbs.
7 8902-3	3 2	12"	17"	11¾"	27 lbs.

LOCKABLE CABINETS

<u>Model</u>	<u>Shelves</u>	<u>Height</u>	<u>Width</u>	<u>Depth</u>	Ship Wt.
8 8310-3	3 2	24"	17"	18"	54 lbs.
9 8311-3	2	18"	17"	11¾"	29 lbs.
10 8312-3	3 1	24"	17"	11¾"	33 lbs.

CATV BOXES

<u>Model</u>	Shelves	<u>Height</u>	<u>Width</u>	Depth	Ship Wt.
	3 N/A	20"	20"	17½"	25 lbs.
12 8316-3	3 4	21"	20"	14"	43 lbs.

PARTS CABINETS

<u>Model</u>	Drawers	<u>Height</u>	Width	<u>Depth</u>	Ship Wt.
13 8909-	3 9	12"	17"	11¾"	28 lbs.
4 8908-	3 8	8¼"	221/8"	11¾"	24 lbs.
1 8918-	3 18	12"	32½"	11¾"	54 lbs.
16 8906-	3 6	4½"	32½"	11¾"	18 lbs.

PARTS BOXES

<u>Model</u>	Description	Height	Width	Depth	Ship Wt.
17 8930-3	Parts Box	3"	18"	12"	8 lbs.
188931-3	* Cabinet	15¾"	21¼"	12¾"	28 lbs.

LITERATURE HOLDERS

<u>Model</u>	<u>Bins</u>	<u>Height</u>	<u>Width</u>	Depth	Ship Wt.
19 8361-3	3	36"	6"	12"	16 lbs.
20 8870-3	6	15"	13"	4¾"	11 lbs.
3 8880-3	4	15"	13"	6½"	10 lbs.

DOOR TRAY

Model I	No. Tra	ays Height	Width N	o.Divide	rsShip Wt.
2 8470-3		21¾"	20¼"	9	19 lbs.

DRAWER DIVIDERS

<u>Model</u>	Use With	Ship Wt.
8907-3	8902-3, 8903-3, 8904-3	2 lbs.
8896-3	8913-3	2 lbs.
8897-3	8914-3	2 lbs.
8898-3	8901-3	2 lbs.
8899-3	8905-3	2 lbs.

Model numbers above include dividers for one drawer only.

STRONG BOX - High Security Box features 1/4" plate steel around the lid opening and the WATCHMAN® IV Lock System.

<u>Model</u>	<u>Height</u>	<u>Width</u>	Depth	Ship Wt.
28 9036-3	16"	36%"	19%"	93 lbs.

FILE BOXES

File boxes mount between the seats of full size and mini vans and are designed for holding hanging file folders. Features include clipboard type clamp for holding a pad of paper, a keyed lock and a handy sliding tray.

FOR FULL SIZE & ASTRO/SAFARI VANS

Measures 18" D x 13%" W x 151/2" H.

Model 8861-3Ship Wt. 33 lbs. Model 8860-3 (cup holder)Ship Wt. 2 lbs.

FOR ALL OTHER MINI VANS

Measures 20%" D x 9%" W x 15" H. Model 8878-3.....Ship Wt. 24 lbs.



LEFT: Quick release mounting plate that allows File Box to be easily removed from



Above: Model 8861-3 File Box.



Above: Model 8861-3 File Box installed in a full size van.



Above: Model 8878-3 File Box



Above: Model 8878-3 File Box installed in a mini van.

REFRIGERANT TANK RACKS & TANK HOLDER

REFRIGERANT TANK RACKS Model Measures Use With Ship Wt. 1 8881-3 40" H x 15½" W x 8" D 2-30 lb., 1- 50 lb. tank 27 lbs. 2 8895-3 45½" H x 15½" W x 8" D 3-50 lb. tanks 31 lbs. 3 8882-3 48½" H x 13" W x 8" D 4-30 lb. tanks 31 lbs.

- Designed to hold refrigerant tanks of various sizes.
- Provides convenient transport inside your van.
- Straps are provided for each tank.
- All mounting hardware is included.

REFRIGERANT TANK HOLDER

This newly designed tank holder mounts to the floor of cargo vans and will allow any size refrigerant tank to be strapped in place and held securely for transport.

Measures 7" D x 7" W x 12¾" H.

Model 8894-3.....Ship Wt. 5 lbs.



WIRE SPOOL RACK

- The WEATHER GUARD® Wire Spool Rack is designed to hold a wide variety of sizes of wire spools.
- Provides for convenient transport inside your van.
- Spools are mounted on easy-to-remove spindles that simply drop into place on the rack.
- Replacing the spool is a snap.

Measures 42¼" H x 19¾" W x 16¼" D (at base)

Model 8868-3Ship Wt. 37 lbs.



Weather quard, WINDOW SCREENS

Van Type	Rear Door Hinged	Rear Door Hatch	Side Door Sliding	Side Door Hinged
FORD				
'99 Windstar		88029	88030	
'98 Windstar		88024	88025	
'92 & Newer Model Year	88022		88023	88021
'91 Model year & Older	88010		88010	88010
CHEVROLET				
'96 Model Year & Newer Express	88028		88026	88027
'96 Model Year & Older	88010		88010	88011
Astro	88014		88013	
GMC				
'96 Model Year & Newer Savana	88028		88026	88027
'96 Model Year & Older	88010		88010	88011
Safari	88014		88013	
DODGE				
Ram	88010		88010	88010
94 Model Year & Older Caravan		88017		
PLYMOUTH				
'94 Model Year & Older Voyager		88017		



Above: Model 88010 Window Screen mounted to the rear cargo door window of a full size van.



Above: Model 88021 Window Screen mounted to the side cargo door window of a full size van.

Model 88010	set of 2	Ship Wt. 8 lbs.
Model 88011	set of 2	Ship Wt. 7 lbs.
Model 88013		Ship Wt. 7 lbs.
Model 88014	set of 2	Ship Wt. 9 lbs.
Model 88017		Ship Wt. 9 lbs.
Model 88021	set of 2	Ship Wt. 8 lbs.
Model 88022	set of 2	Ship Wt. 8 lbs.
Model 88023		Ship Wt. 8 lbs.
		-

Model 88024		Ship Wt. 8 lbs.
Model 88025		Ship Wt. 8 lbs.
Model 88026	set of 2s	Ship Wt. 8 lbs.
Model 88027	set of 2s	Ship Wt. 7 lbs.
Model 88028		•
Model 88029		Ship Wt. 8 lbs.
Model 88030		Ship Wt. 8 lbs.

<u>weather guard.</u>

VAN FLOOR MATS

Floor mats will protect the van floor from normal wear and tear, prevent cargo from shifting, and reduce noise. Mats are made of virgin rubber and are specially formed with a diamond pattern that gives the mat a cushiony feel. Mats are not affected by most greases and oils and are easily cleaned.

FLOOR MATS FOR FULL SIZE VANS

Model	Van Type	Ship Wt.
89015	1996-Current GM (Express/Savana) 135" Wheel Base	55 lbs.
89017	1992-Current Ford Long Wheel Base	60 lbs.

FLOOR MATS FOR MINI VANS

Model	Van Type	Ship Wt.
89050	1985-Current GM Astro / Safari	50 lbs.

UNIVERSAL FLOOR MAT **MEASURES 70" X 124"**

Model	Van Type	Ship Wt.
89011	Cut to fit- All style vans	48 lbs.



Above: Model 89015 Van Mat in a full size van.



Above: Model 89050 Van Mat in a mini van.

BULKHEAD PANELS & STABILIZER KITS

Note: Bulkhead panels and stabilizer kits are designed to fit vehicle designs at time of catalog printing



Bulkhead Panels are Ordered Separately. Does not include stabilizer kit.

- Bulkhead panels are the center load protection panel area of the bulkhead.
- The panels are made of brake formed 17 gauge steel.
- They have pre-punched holes for easy installation of paperwork pockets (two provided) and other accessories.
- All assembly hardware included. Installation hardware included with stabilizer kits.

Advantages of a Custom Fit Bulkhead:

Stabilizer Kits are Ordered Separately. They do not include bulkhead panel.

Each stabilizer kit includes a top stabilizer, driver side stabilizer and passenger side stabilizer. See page 28 for corresponding WEATHER GUARD® Bulkhead Panels to fit stabilizer kits.



- The passenger side stabilizer is contoured at an angle to allow easy access from the side door entry, and is also customized for a snug fit.
- The driver side stabilizer is engineered for a custom fit. It provides better security for the cargo area and does not interfere with shoulder restraints.

BULKHEAD PANELS AND STABILIZER KITS MAKE FOR A COMPLETE CUSTOM FIT BULKHEAD.

- It separates the driver's compartment from the cargo area for maximum protection from shifting loads.
- Provides a better seal for heating and cooling efficiency.
- Looks better and provides an easier, more solid installation.

FOR FULL SIZE AND MINI VANS!

SCREEN BULKHEAD

The Screen Bulkheads are designed for excellent driver protection and ease of installation.




Window Bulkheads with Lexan® windows offer the ultimate in visibility.

weather quart. CUSTOM FIT BULKHEADS



Solid Bulkheads offer the driver maximum protection from shifting loads.



Sliding Door Bulkheads provide easy access to the rear cargo area with ball bearing mounted door slides. Will not fit Chevy **Express or GMC Savana Vans**



Swing Door Bulkheads provide easy walkthrough access to the rear cargo area.

DRIVER/PASSENGER SIDE PANELS



Single panels are available for the driver or passenger side or both. Used together, they leave a walk through.

SPRINTER VAN BULKHEADS



	SPRINTER BULKHEADS						
MODEL	DESCRIPTION	SHIP WT.					
85500-3	Screen Bulkhead	56 lbs.					
85555-3	Hinge Kit for 85500-3 creates a swing door	4 lbs.					
85800-3	Drivers Side Only Panel (solid)	17 lbs.					
<u>85801-3</u>	Passenger Side Only Panel (solid)	17 lbs.					

- All Sprinter bulkheads will fit either standard or high roof Sprinter vans.
- Stabilizer kits are not needed for Sprinter bulkheads.
- Screen Bulkhead Model 85500-3 can be converted to a Swing Door Bulkhead by adding a Model 85555-3 Hinge Kit.

BULKHEAD SPECIFICATIONS

<u>weather quard.</u>

BULKHEAD FITTING GUIDE

BULKHEAD PANELS

First, choose the style bulkhead panels you want.

STABILIZER KITS

Then, choose the "custom fit" stabilizer kit for your van.

FOR MINI VANS	Fo	rd Winds	tar	Chevrolet/GMC All model years			
TOR WINT VAINS	Bulkhead	'98 model yr. Stabilizer Kit		Astro/Safari Bulkhead Stabilizer Kit		Ven Bulkhead	ture Stabilizer Kit
Swing Door				87000-3	87600-3		
Screen	88500-3	88900-3	88910-3	87500-3	87600-3	88500-3	88600-3
Window	88510-3	88900-3	88910-3	87510-3	87600-3	88510-3	88600-3
Solid	88520-3	88900-3	88910-3	87520-3	87600-3	88520-3	88600-3
Driver Side Only				87001-3	87601-3		
Passenger Side Only				87002-3	87602-3		

WEATHER GUARD® Custom Fit Bulkheads are designed to fit the following vans:

MINI VANS

FORD WINDSTAR-1998 Model Year to Current CHEVROLET ASTRO, VEN-TURE, GMC SAVANA- All Model Years

FULL SIZE VANS

FORD-1992 to Current DODGE-1993 to Current CHEVY EXPRESS/GMC SAVANA-1996 to Current (Will Not Fit Chevrolet G Classic Van)

FOR FULL SIZE VANS	'92 to Bulkhead		ord '97 to Bulkhead	current Stabilizer Kit		dge current Stabilizer Kit	Che '96 to Bulkhead	evrolet Expre	ess/GMC Sa '03 to o Bulkhead	
Swing Door	86000-3	86800-3	86000-3	86900-3	86000-3	86700-3	86000-3	86600-3	86000-3	86610-3
Slide Door	86300-3	86800-3	86300-3	86900-3	86300-3	86700-3			86300-3	86610-3
Screen	86500-3	86800-3	86500-3	86900-3	86500-3	86700-3	86500-3	86600-3	86500-3	86610-3
Window	86510-3	86800-3	86510-3	86900-3	86510-3	86700-3	86510-3	86600-3	86510-3	86610-3
Solid	86520-3	86800-3	86520-3	86900-3	86520-3	86700-3	86520-3	86600-3	86520-3	86610-3
Driver Side Only	86001-3	86801-3	86001-3	86901-3	86001-3	86701-3	86001-3	86601-3	86001-3	86611-3
Passenger Side Only	86002-3	86802-3	86002-3	86902-3	86002-3	86702-3	86002-3	86602-3	86002-3	86612-3

	BULKHEAD PANELS	
MODEL		SHIP WT.
86000-3	Swing Door Panel - Full Size	59 lbs.
86001-3	Driver Side Panel - Full Size	14 lbs.
86002-3	Passenger Side Panel-Full Size	14 lbs.
86003-3	Door Conversion Kit for Full Size	
	86001-3 and 86002-3 Panels	27 lbs.
*86300-3	Slide Door Panel - Full Size	53 lbs.
86500-3	Screen Panel - Full Size	48 lbs.
86510-3	Window Panel - Full Size	43 lbs.
86520-3	Solid Panel - Full Size	52 lbs.
87000-3	Swing Door Panel - Astro/Safari	52 lbs.
87001-3	Driver Side Panel - Astro/Safari	15 lbs.
87002-3	Passenger Side Panel-Astro/Safar	ri 15 lbs.
87500-3	Screen Panel - Astro/Safari	42 lbs.
87510-3	Window Panel - Astro/Safari	44 lbs.
87520-3	Solid Panel - Astro/Safari	47 lbs.
88500-3	Screen Panel - Windstar/Venture	41 lbs.
88510-3	Window Panel - Windstar/Venture	43 lbs.
88520-3	Solid Panel - Windstar/Venture	46 lbs.

	STABILIZER KITS	
MODEL	DESCRIPTION	SHIP WT.
86600-3	'96 to '02 Chevy Express/GMC Savana Kit	19 lbs.
86601-3	'96 to '02 Chevy Express/GMC Savana Driver Side I	Kit 10 lbs.
86602-3	'96 to '02 Chevy Express/GMC Savana Pass. Side	Kit 10 lbs.
86610-3	'03 to current Chevy Express/GMC Savana Kit	29 lbs.
86611-3	'03 to current Chevy Express/GMC Savana Driver Side Kit	12 lbs.
86612-3	'03 to current Chevy Express/GMC Savana Pass. Side Kit	12 lbs.
86700-3	Dodge Full Size Kit	35 lbs.
86701-3	Dodge Full Size Driver Side Kit	12 lbs.
86702-3	Dodge Full Size Passenger Side Kit	11 lbs.
86800-3	'92-'96 Ford Full Size Kit	24 lbs.
86801-3	'92-'96 Ford Full Size Driver Side Kit	9 lbs.
86802-3	'92-'96 Ford Full Size Passenger Side Kit	9 lbs.
86900-3	'97 to Current Ford Full Size Kit	27 lbs.
86901-3	'97 to Current Ford Full Size Driver Side Kit	13 lbs.
86902-3	'97 to Current Ford Full Size Passenger Side Kit	12 lbs.
87600-3	Chev. Astro/GMC Safari Kit	22 lbs.
87601-3	Chev. Astro/GMC Safari Driver Side Kit	13 lbs.
87602-3	Chev. Astro/GMC Safari Passenger Side Kit	9 lbs.
88600-3	Chev. Venture Kit	25 lbs.
88900-3	'98 Ford Windstar Kit	25 lbs.
88910-3	'99 Ford Windstar Kit	24 lbs.

^{*} Does not fit Chevy Express or GMC Savana Vans.

"The Professionals' Choice"

FULL SIZE BULKHEAD

Universal Stabilizer Kit Included.

Comes Complete -Ready To Install!

Model 86550-3 Bulkhead installed in a full size van.



MODEL 86550-3 SCREEN BULKHEAD

To fit these full size vans:

Ford '91 & older

Dodge '92 & older

Chevy "old style" G classic van

Does not require separate
purchase of a stabilizer kit.

Model	86550-3
Size67" Wide x	50" High
Ship Wt	75 lbs.

weather quard.

BULKHEAD ACCESSORIES

CUSTOMIZE YOUR BULKHEAD WITH EASY-TO-INSTALL ACCESSORIES FROM WEATHER GUARD® EQUIPMENT!

Keep the little things in easy reach and easy to find!

Cover any Screen Bulkhead:

WINDOW COVER KIT

For better heating and cooling in the cab, cover the screen of your bulkhead with an easy to fit Lexan® Window Cover Kit. Some trimming may be required for a custom fit. Mounting adhesive is included.

<u>Model</u>	Description	Ship Wt.
8832	Window Cover Kit	4 lbs.

May be used in combination with bulkhead units

and van shelf units. Mounting hardware included.



<u>ltem</u>	Model	Description	Ship Wt.
1	8880-3	Literature Holder	10 lbs.
2	8863-3	Spare Tire Chock	2 lbs.
3	8870-3	Literature Holder	11 lbs.
4	8875	Hard Hat Rack	2 lbs.
5	8866	Fire Extinguisher	6 lbs.
6	8873-3	Ext. Cord Brkt. 3 ea.	2 lbs.
7	8862-3	Spare Tire Bracket	2 lbs.
8	8877-3	Practice Holder (1 ea.) 4 lbs.
9	8876-3	First Aid Kit Tray	2 lbs.

Safety Reflector Kit

8865

11 lbs.

VAN RACK FITTING GUIDE



Following is a listing of all domestic van models thru current model year and an indication of the appropriate WEATHER GUARD® Rack and Accessory Cross Member that will work with each van.

FULL SIZE VANS		Aluminum All-Purpose Racks				Aluminum Quick Clamp Racks			Steel All-Purpose Racks					Safari Rack					
	209-3	219-3	229-3	2095-3	2097-3	211	212	213	2125	2136	234-3	236-3	233-3					2056-3 2056-5	
FORD																			
'92 Thru Current Model Year	~		~		/	/		~		~	~	1	~	~		~		~	/
'91 Model Year & Older	~	~	~	1		~	~		~		~	~	~	~	~		~		~
CHEVROLET																			
'96 Model Year & Newer Chevy Express Van	*		*		*	*		*		*	*	*	*	~		~		~	*
'95 Model Year & Older	~	~		V		/	~		~		~	~	~	~	~		~		~
GMC																			
'96 Model Year & Newer Savana	*		*		*	*		*		*	*	*	*	~		~		~	*
'95 Model Year & Older	~	~		~		~	~		~		~	~	~	~	~		~		~
DODGE RAM																			
Current Model Year & Older	~	~		~		~	~		V		~	~	~	~	~		~		~
★ Accessory Clamp Kit Requ	ired ((See	Belov	v)															

MINI VANS	Alum All-Pur	inum pose Racks	l	minum Clamp Racks	Steel All-Purpose Rack		
	218-3	222-3	223-3	224-3	220-3		
FORD							
'96 and newer Windstar	V	/	/	V			
'97 Model Year & Older, Aerostar					V		
CHEVROLET							
Current Model Year & Older, Astro	V	V	~	V	V		
GMC							
Current Model Year & Older, Safari	~	~	~	~	~		

ACCESSORY VAN RACK CLAMP KITS

FOR '96 MODEL YEAR & NEWER CHEVY EXPRESS AND GMC SAVANA VANS

See Pages 32 - 44 for WEATHER GUARD® Racks And Accessories!

```
Model 2092-3....2 clamp kit for Model 2097-3 Accessory Cross Member ...Ship Wt. 1 lb. Model 2094-3....4 clamp kit for Model 230 & 209-3 2 Cross Member Rack ..Ship Wt. 2 lbs. Model 2096-3....6 clamp kit for Model 229-3, 3 Cross Member Rack and Model 210-3 Safari Rack ..................Ship Wt. 3 lbs. Model 2112 .......2 clamp kit for Model 2136 Accessory Cross Member ....Ship Wt. 1 lb. Model 2114 ......4 clamp kit for Model 211, 2 Cross Member Rack .......Ship Wt. 2 lbs. Model 2116 ......6 clamp kit for Model 213, 3 Cross Member Rack ......Ship Wt. 3 lbs. Model 235-3.....6 clamp kit for Model 234-3 and Model 236-3 Quick Clamp racks, and Model 233-3 Accessory Cross Member .....Ship Wt. 3 lbs.
```

ALUMINUM DROP DOWN LADDER RACK

EZ-GLIDE SYSTEM Weather quard.

If you have to climb your van before you climb your ladders, you need the new EZ-GLIDE™ System from WEATHER GUARD® Van Equipment. This aluminum drop down ladder rack is the easiest rack you'll ever use. Its hydraulic action assists with raising and lowering your ladders with just a flip of a lever.

We have paid a great deal of attention to detail in designing this ladder rack to match your needs and expectations. This modular lightweight aluminum design eliminates the problem of unsightly rust associated with ordinary steel ladder racks. The WEATHER GUARD® EZ-GLIDE™ System is designed to fit most full size vans, mini vans, hi-cubes, and Sprinter vans. The distinctive RED TIPS* are your assurance of our WEATHER GUARD® Equipment quality promise. Check out these innovative features.

Create-A-System

- · Removable ladder stops give you the ability to add kits, or accessories to match your needs.
- · Ladder stops also serve as a basic ladder rack.

Non-Rusting

- · Stainless steel fasteners and non-metallic bushings resist bi-metal corrosion.
- · Lightweight aluminum design eliminates unsightly rust.

Fasten and Secure

- Interlocking ladder supports ensure ladders stay in place when stowed.
- Secure ladders with the padlock lock-
- Includes a ladder pad to minimize abrasion



Ergonomic Drive Arm

- · Simple to use. Just grab hold and walk with drive arm to activate.
- Extra strength rotation point provides maximum durability.

*The RED TIPS are a U.S. registered trademark of Knaack Mfg. Co.

Optional Accessories

- secure for a smooth quiet ride.
- Mirror, mirror holder, and warning light attach easily to rack. (Not shown)

EZ-GLIDE™ System Hydraulic Cylinder

- · Standard high endurance hydraulic assist adjusts to speed of descent.
- Reduces down time from back related injuries.


STEP LADDERS

Models 251, 252, 253, 254, 255, 256, 257, 281, 283, 285, 287 will accept a 6' and 8' step ladder with a bottom width not exceeding 27". Repositioning of the ladder stops is required if the bottom width of the ladder is between 25" and 27%". An accessory cross member may be required depending on the distance between the front and rear cross members.

ALUMINUM DROP DOWN LADDER RACK

weather quard, EZ-GL/DE SYSTEM

Create a modular system solution to meet your storage requirements. Choose from our full size van/mini van packages and add a drivers side kit or any accessory to meet your storage needs. Already have a WEATHER GUARD® Quick Clamp rack? Not a problem, just choose from one of our retrofit kits and convert your ladder rack into an EZ-GLIDE™ System. Own a hi-cube or Sprinter Van? Again, no problem, choose from one of our many fine offerings suited for these vehicles. WEATHER GUARD® Equipment has made choosing and adapting easy. Just another innovative feature offered by WEATHER GUARD® Truck and Van Equipment.







FULL SIZE VAN/MINI VAN EZ-GLIDE™ SYSTEM RACKS

These packages are designed to fit full size vans, Chevrolet Astro, and GMC Safari mini van. Each of these racks come standard with a passenger side drop down system and a basic ladder rack on the driver's side. Weight capacity for drop down rack only is 75 lbs.

Model 251Ship Wt. 62 lbs.

Fits Ford Full Size Van, Dodge Full Size Van. Mounts to the rain gutters.

Model 252Ship Wt. 62 lbs.

Fits '96 and Newer Chevrolet Express Van. '96 and Newer GMC Savana Van. Mounts to the rain gutters.

Model 253Ship Wt. 67 lbs.

Fits Chevrolet Astro and GMC Safari Mini Van. Bolts through the roof.

DRIVER'S SIDE DROP DOWN KIT

The driver's side drop down kit is universal and fits the EZ-GLIDE™ System racks by unbolting the driver side end posts and bolting the kit in place. Weight capacity for drop down rack kit only is 75 lbs.

For Full Size Vans/Mini Vans:

Model 25545 lbs.

Fits with model 251, 252, 253

For Sprinter Vans:

Model 28663 lbs.

Fits with model 280 (not shown)

Model 28754 lbs.

Fits with model 285 (not shown)

DRIVER'S SIDE CLAMP KIT

The driver's side clamp kit is universal and fits the EZ-GLIDE™ System racks by unbolting the driver side end posts and bolting the kit in place.

Model 25414 lbs.

Fits with model 251, 252, 253

ALUMINUM DROP DOWN LADDER RACK

EZ-GLIDE "SYSTEM

weather quard.



RETROFIT KITS FOR WEATHER GUARD® QUICK CLAMP RACKS

Convert your WEATHER GUARD® Model 234 or 236 into an EZ-GLIDE™ System. These kits come in either driver's side or passenger side drop down models. The kits replace the upright stands and the long top rail. Weight capacity for drop down rack only is 75 lbs.

Model 256......Passenger Side Retrofit Kit......Ship Wt. 47 lbs. Model 257......Driver Side Retrofit Kit.....Ship Wt. 47 lbs.

Fits with Model 234-3 and Model 236-3 Quick Clamp Racks.



EXTRA CROSS MEMBERS

When you have the need for an extra cross member, just order one of the following. The cross members are easy to add to our full size van/mini van racks and are vehicle specific.

Model 2511...Accy. Cross Member Fits Model 251....Ship Wt. 14 lbs. Model 2521...Accy. Cross Member Fits Model 252....Ship Wt. 14 lbs. Model 2531...Accy. Cross Member Fits Model 253....Ship Wt. 13 lbs.



Model 280 EZ-GLIDE™ SYSTEM Rack mounted on Sprinter van with rear slide down system.

SPRINTER VAN EZ-GLIDE™ SYSTEM RACKS

Designed to fit the passenger side only of Sprinter Vans. This unique rack offers the same EZ-GLIDE™ System as our full size van/mini vans racks.High roof model uses a rear slide down system to help lower the ladder into an easy to reach position after the rack has been lowered to the drop down position. Weight capacity for drop down rack only is 75 lbs (see previous page for drivers side drop down kits).

Model 280....Fits Sprinter High Roof Van-Passenger Side..Ship Wt. 80 lbs. (Includes rear slide down system)

Model 285....Fits Sprinter Standard Roof-Passenger Side...Ship Wt. 70 lbs.

(Does not include rear slide down system)



Model 282 EZ-GLIDE™ System Rack mounted on a 10' high cube van with rear slide down system.

8' AND 10' HIGH CUBE EZ-GLIDE™ SYSTEM RACKS

Designed to work with 8' & 10' hi-cube vans with flat roofs. 10' hi-cube model uses a rear slide down system to help lower the ladder into an easy to reach position after the rack has been lowered to the drop down position. Weight capacity for drop down rack only is 75 lbs. (Depending upon application, customer supplied reinforcing may be required.)

Model 281.....For 8' High Cube Vans-Passenger SideShip Wt. 66 lbs. (Does not include rear slide down system)

Model 283......For 8' High Cube Vans-Driver Side......Ship Wt. 66 lbs. (Does not include rear slide down system)

Model 282....For 10' High Cube Vans-Passenger SideShip Wt. 75 lbs. (Includes rear slide down system)

Model 284......For 10' High Cube Vans-Driver Side......Ship Wt. 75 lbs. (Includes rear slide down system)



WARNING LIGHT HOLDER

- All aluminum design.
- · Easily mounts to cross member.
- Elevates light 6.5" above cross member.

Model 2501 Ship Wt. 3 lbs.

Fits All EZ-Glide™System full size and mini van racks.



MIRROR HOLDER

- Extends mirror to achieve improved vision when backing up.
- Combine with model 2504.

Model 2502Ship Wt. 3 lbs. Fits All EZ-Glide™System full size and mini van racks

MIRROR

• Improves vision when backing up.

Model 2504Ship Wt. 2 lbs.
Use with Model 2502



VELCRO STRAPS

- · Secures ladder in stored position.
- · Reduces rattling while transporting.
- Sold in pairs.

Model 2503 Ship Wt. 1 lbs.

Fitsl EZ-Glide™System Racks except 280, 282, 284, 286

QUICK CLAMP RACKS weather quard.

FOR FULL SIZE VANS ALUMINUMI



aluminum.

Mounting legs are 3/16" formed aluminum with bolt on stainless steel gutter clamps and hardware.

The distinctive. trademarked **RED TIPS are your** assurance of **WEATHER GUARD®** Equipment quality.

- · Designed to make loading and unloading your ladder an easy, oneperson operation.
- Side rails run the full length of the van and are hooked on the front end, providing a convenient pivot point. Lean the front of the ladder against the front hook and swing the back up onto the rack. Close the Quick Clamp gas spring assisted clamping mechanism, and you are ready to go.
- · Includes stainless steel mounting hardware.



Above: Model 234-3 mounting leg with stainless steel gutter clamp.



Above: Patented Quick Clamp Rack Clamping Mechanism. Quick Clamp Racks can be locked with a padlock for security



Above: Model 234-3 center mounting leg with gutter clamp.

ACCESSORIES



The Model 233-3 Accessory Cross Member works only with the Models 234-3 and 236-3 Quick Clamp Racks. It will allow you to position the accessory cross member in the center to accommodate both short and long ladders, and will also provide additional support.

QUICK CLAMP RACKS FOR FULL SIZE VANS: Model 234-3 Ship Wt. 76 lbs.

Dual clamp Quick Clamp Rack with clamps on both street and curb side of van.

Model 236-3Ship Wt. 73 lbs.

Single clamp Quick Clamp Rack with clamp on curb side only.

Model 233-3 Ship Wt. 21 lbs.

Accessory Cross Member for Quick Clamp Rack. ('96 model vear and newer Chevy Express and GMC Savana Vans require Model 235-3 Accessory Clamp Kit - see below.)

MODEL 235-3 ACCESSORY GUTTER CLAMP KIT


The '96 model year and newer Chevy Express and GMC Savana full size vans will require the Model 235-3 Accessory Clamp Kit. The kit contains 6 clamps and will be sufficient for installing a Quick Clamp Rack and an Accessory Cross Member. See page 45 for ordering information.

weather quard. QUICK CLAMP RACKS

FOR MINI VANS

Ladder hooks on the front end of the side rail have been extended and angled outward for easier loading of ladders in tight spaces.

Special elastomer mounting pads are included to provide a weather tight seal. around mounting bolts.





- Fits mini vans.
- Designed to make loading and unloading of ladders and equipment an easy one-person operation.
- Cross members are made of 3/16" extruded
- Heavy 3/16" formed aluminum mounting legs are designed to rotate so they will easily adjust to the contours of the van roof.
- Includes stainless steel mounting hardware.



Above: Model 224-3 bolt through mounting leg.



Above: Patented Aluminum Quick Clamp Rack clamping mechanism.

QUICK CLAMP RACKS FOR MINI VANS:

Model 223-3Ship Wt. 41 lbs.

Single clamp Quick Clamp Rack with clamp on curb side only.

Model 224-3Ship Wt. 46 lbs. Dual clamp Quick Clamp Rack with clamps on both street and curb side of van.

Model 225-3Ship Wt. 16 lbs.

Accessory Cross Member, Quick Clamps Racks for mini vans.

See page 30 for the Van Rack Fitting Guide.

*The RED TIPS are a U.S. registered trademark of Knaack Mfg. Co.


ACCESSORIES



The Model 225-3 Accessory Cross Member works only with the Models 223-3 and 224-3 Quick Clamp Racks. It will allow you to position the accessory cross member in the center to accommodate both short and long ladders, and will also provide additional support.

ALL-PURPOSE ALUMINUM RACKS "The Professionals' Chains"

Choice"







40 ³/4" - 56 ¹/4"

POWDER COATED ALUMINUM RACK FOR FULL SIZE VANS

This all-purpose rack is designed to clamp to roof gutters of full size vans. It features extruded aluminum cross members with a double tube design for maximum carrying capacity.

Model 209-3.....2 Cross member rack......Ship Wt. 31 lbs. See fitting guide (Pg.30).

Model 2094-3 Clamp Kit Required For 96 Model Year & Newer Chevy **Express/GMC Savana**

Model 219-3.....3 Cross member rack......Ship Wt. 43 lbs.

Ford- For all '91 model year& older

Chevrolet/GMC G Classic- For all '96 model year and older Dodge- For all model years

Model 229-3.....3 Cross member rack.....Ship Wt. 43 lbs.

Ford- For all '92 model year and newer

Chevy Express/GMC Savana- For all '96 model year and newer Model 2096-3 Clamp Kit Required For Chevy Express/GMC Savana

Model 2095-3...Accessory cross memberShip Wt. 20 lbs.

Ford- For all '91 model year& older

Chevrolet/GMC G Classic- For all '96 model year and older Dodge- For all model years

Model 2097-3...Accessory Cross Member......Ship Wt. 20 lbs.

Ford- For all '92 model year and newer

Chevy Express/GMC Savana- For all '96 model year and newer Model 2092-3 Clamp Kit Required For Chevy Express/GMC Savana

POWDER COATED ALUMINUM RACK **FOR MINI VANS**

This all-purpose rack has a specially designed mounting leg that fully adjusts to the contour of the van roof, for secure through the roof mounting.

Model 218-3.....2 Cross member rack......Ship Wt. 25 lbs. For all mini vans.

Model 222-3.....Accessory cross memberShip Wt. 13 lbs. For all mini vans.

CLEAR COAT ALUMINUM RACK FOR FULL SIZE VANS

This all-purpose rack has cast aluminum mounting legs that have been engineered with load bearing capabilities in mind.

Model 2112 Cross member rack.....Ship Wt. 36 lbs. See fitting guide (Pg. 45)

Model 2114 Clamp Kit Required For '96 & newer Chevy Express/GMC

Model 212......3 Cross member rack.....Ship Wt. 53 lbs.

Ford- For all '91 model year& older

Chevrolet/GMC G Classic- For all '96 model year and older Dodge- For all model years

Model 213......3 Cross member rack.....Ship Wt. 50 lbs.

Ford- For all '92 model year and newer

Chevy Express/GMC Savana- For all '96 model year and newer Model 2116 Clamp Kit Required For '96 & newer Chevy Express/GMC Savana

Model 2125 Accessory Cross Member Ship Wt. 21 lbs. Ford- For all '91 model year& older

Chevrolet/GMC G Classic- For all '96 model year and older Dodge- For all model years

Model 2136......Accessory Cross Member......Ship Wt. 21 lbs.

Ford- For all '92 model year and newer

Chevy Express/GMC Savana- For all '96 model year and newer Model 2112 Clamp Kit Required For '96 & newer Chevy Express/GMC Savana

Weather guard STEEL ALL-PURPOSE RACKS

POWDER COATED HEAVY DUTY STEEL RACK FOR FULL SIZE VANS

This all-purpose rack features 14 gauge steel wall tubing cross members. Mounting base is extra wide 12 gauge steel.

Model 205-3 (White)....2 Cross member rack......Ship Wt. 42 lbs. Model 205-5 (Black)2 Cross member rack..........Ship Wt. 42 lbs. For all full size vans. See fitting guide (pg 30)

Model 215-3 (White)....3 Cross member rack......Ship Wt. 63 lbs.

Model 215-5 (Black)3 Cross member rack..........Ship Wt. 63 lbs. Ford- For all '91 model year& older

Chevrolet/GMC G Classic- For all '96 model year and older Dodge- For all model years

Model 216-3 (White)....3 Cross member rack.....Ship Wt. 63 lbs. Model 216-5 (Black)3 Cross member rack......Ship Wt. 63 lbs.

Ford- For all '92 model year and newer Chevy Express/GMC Savana- For all '96 model year and newer

Model 2055-3 (White)...Accessory Cross MemberShip Wt. 26 lbs. Model 2055-5 (Black)...Accessory Cross MemberShip Wt. 26 lbs.

Ford- For all '91 model year& older Chevrolet/GMC G Classic- For all '96 model year and older Dodge- For all model years

Model 2056-3 (White)...Accessory Cross Member ... Ship Wt. 23 lbs. Model 2056-5 (Black)..Accessory Cross Member ... Ship Wt. 23 lbs.

Ford- For all '92 model year and newer Chevy Express/GMC Savana- For all '96 model year and newer

POWDER COATED STEEL RACK FOR ASTRO/SAFARI MINI VANS

This all-purpose rack features 14 gauge steel wall tubing cross members and a specially designed mounting base for secure through the roof mounting.

Model 220-32 Cross member rack.....Ship Wt. 24 lbs. For Astro and Safari mini vans.

Model 221-3Accessory Cross MemberShip Wt. 11 lbs. For Astro and Safari mini vans.

POWDER COATED LITE DUTY STEEL RACK FOR FULL SIZE VANS

This all-purpose rack features 12 gauge formed steel cross members. Mounting base is extra wide 7 gauge steel.

Model 207-32 Cross member rack......Ship Wt. 52 lbs. For all full size vans.

Model 217-3Ship Wt. 73 lbs.

Ford- For all '91 model year& older

Chevrolet/GMC G Classic- For all '96 model year and older Dodge- For all model years

Model 2076-3...... 3 Cross member rack............. Ship Wt. 72 lbs.

Ford- For all '92 model year and newer

Chevy Express/GMC Savana- For all '96 model year and newer

Model 2077-3.....Accessory Cross Member ... Ship Wt. 27 lbs.

Ford- For all '91 model year& older


Chevrolet/GMC G Classic- For all '96 model year and older Dodge- For all model years

Model 2078-3.....Accessory Cross Member ...Ship Wt. 26 lbs.

Ford- For all '92 model year and newer

Chevy Express/GMC Savana- For all '96 model year and newer







VAN RACK ACCESSORIES

CONDUIT CARRIERS

 Model 239 Conduit Carrier may be used for carrying all types of conduit, pipes, tubing and bar stock.

- Can be mounted inside the van and used as a convenient place to keep blue prints and drawings.
- Purchase locally a section of standard 6" PVC (9ASTM D2665) plastic drain pipe.
- Attach the end caps with PVC cement and install on the ladder rack with the mounting clamps provided. No holes to drill.
- Lockable with padlock, not provided.

NOTE: PVC not included. Coordinate the length of the PVC with the length of conduit you'll be carrying.

Model 239...Ship Wt. 4 lbs.



ARMOR-TUF
Clear Coat!



Above: Model 237
Aluminum Conduit Carrier.

Below: Model 218-3 All-Purpose Rack with Model 239 Conduit Carrier installed on a mini van. ARMOR-TUF CLEAR
COATING IS A CLEAR,
BAKED-ON, POLYESTER FINISH THAT
MAINTAINS THE SHINY
LOOK OF DIAMOND
PLATE ALUMINUM FOR
YEARS TO COME.



"The Professionals' Choice"

- Model 237 Aluminum
 Conduit Carrier provides fully enclosed storage for conduit and pipe.
- Constructed of .063 tread plate aluminum.
- Spring-up rear door makes it easy to load and unload materials.
- Unit is lockable, padlock not included, to protect material from theft.
- Fits all WEATHER GUARD® Ladder Racks.
- Measures:121%"Lx11"Wx6"H
 Model 237.....Ship Wt. 40 lbs.



Above: Model 238 Conduit Carrier Extension.

For slightly longer material, you'll find this 6" extension a handy item.
6"Lx11"Wx6"H
Model 238...Ship Wt. 4 lbs.

See pages 32 - 43 for WEATHER GUARD® Van racks to fit your needs!

LADDER GUIDE



Above: Model 240-3 Ladder Guide installed on a Model 209-3 Aluminum All-Purpose rack and a full size van.

Designed for extension ladders!

Model 240-3 Ladder Guide makes it easier to load an extension ladder from the rear of the van by guiding it into position.

- This aluminum product is finished with Bright White Powder Coat Finish.
- Attaches to the cross members on a van rack.
- Adjustable to the width of the extension ladder being installed.
- Designed to be installed on Models 205-3/205-5, 215-3/215-5, 216-3/216-5, 209-3, 219-3, 229-3, 211, 212, and 213 racks only.

148½"L x 16-24"W (adjustable) Model 240-3...Ship Wt. 34 lbs. A special material is used on the base of the ladder guides that allows the ladder to easily slide onto the rack and protects the ladder from scratches and wear and tear.

Protect Your Ladders
With The
WEATHER GUARD®
LADDER GUIDE!

<u>weather guard.</u>

SAFARI RACK

FOR FULL-SIZE VANS ONLY

- Excellent for hauling all types of materials...Wide enough for 4 foot wide loads.
- The eight cross members spread the load evenly to protect the entire roof of the van and will support the flimsiest of long materials.
- When hauling long items be sure to secure the material properly to the rack for safe transport.
- Installation is easy, no holes to drill, and all hardware is provided.
- The OVAL RAIL DESIGN side rail is unique to WEATHER GUARD® Equipment.

Measurements:

- Length of rails 150 3/4"
- Distance, rear to front cross member 140".
- Cross members 20" on center.
- Mounting bracket locations adjustable.
- Center leg height adjusts for '92 and newer Ford vans and '96 and newer GM vans.

Note: Special care should be taken to keep loads within reasonable limits, keeping in mind how the load will affect the van's center of gravity, roadability and load rating.

Model 210-3Ship Wt. 205 lbs.

Model 2096-3 Clamp Kit Required For: '96 & newer Chevy Express/GMC Savana Vans.

The front and rear cross members extend over the end of the van to protect the van when loading ladders and other long materials.

Cross members are constructed out of 13 gauge, 1 1/4"x 1 1/4" inch square steel tubing.

Tie downs may be bolted on anywhere along the ... side rail where convenient.

The air foil eliminates wind noise at the maximum speed limit and mounts to the front of the cross member.

Mounting bracket to fit all full size vans.



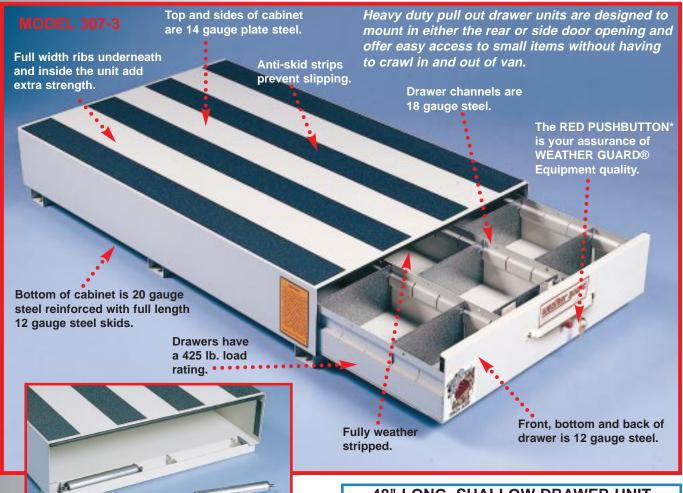


Above: Model 210-3 Safari Rack adjustable center mounting leg with bolt on gutter clamp.

Three pairs of eight inch wide 12 gauge steel mounting plates rest in the gutter of the van and are held in place securely with the exclusive WEATHER GUARD® clamp mechanism.

Above: Model 210-3 Safari Rack installed on a full size van.

PACK RAT® DRAWER UNITS weather quard.



Removable Roller Bearings Provide Trouble **Free Operation**



For ease of maintenance, drawers are completely removable

- Low-profile provides concealed and secure storage for heavy items without greatly reducing van cargo area.
- Reinforced construction allows material to be loaded on top of unit.
- Drawer compartments are approximately 9 3/4" wide and can be divided.
- ONE-TOUCH Pushbutton Latch System allows easy, one-hand operation.

*The RED PUSHBUTTON is a U.S. registered trademark of Knaack Mfg. Co.

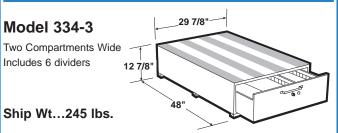
48" LONG, SHALLOW DRAWER UNIT WITH EXTRA WIDE COMPARTMENT

Smaller Drawer Compartment Measures: 9.75"W x 45"L x 5"D Larger Drawer Compartment Measures: 19.5"W x 45"L x 5"D

Model 304-3 Two Compartments Wide Includes 6 dividers Ship Wt...220 lbs.

48" LONG, DEEP DRAWER UNIT WITH EXTRA WIDE COMPARTMENT

Smaller Drawer Compartment Measures: 9.75"W x 45"L x 8.5"D Larger Drawer Compartment Measures: 19.5"W x 45"L x 8.5"D





Model 308-3 PACK RAT Drawer Unit mounted on a full size van.

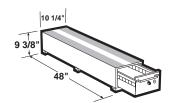
48" LONG, SHALLOW DRAWER UNITS

Each Drawer Compartment Measures: 9.75"W x 45"L x 5"D

Model 305-3

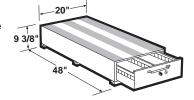
One Compartment Wide Includes 6 dividers





Model 306-3

Two Compartments Wide Includes 12 dividers

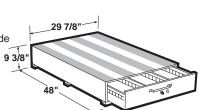


Ship Wt... 179 lbs.

Model 307-3

Three Compartments Wide Includes 18 dividers

Ship Wt... 247 lbs.



Model 308-3

39 5/8' Four Compartments Wide Includes 24 dividers Ship Wt... 322 lbs.

24" LONG, SHALLOW DRAWER UNIT

Each Drawer Compartment Measures: 9.75"W x 21"L x 5"D

Model 312-3

Three Compartments Wide Includes 9 dividers



Ship Wt...151 lbs.

48" LONG, DEEP DRAWER UNITS

Each Drawer Compartment Measures: 9.75"W x 45"L x 8.5"D

Model 335-3

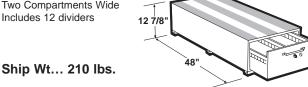
One Compartment Wide Includes 6 dividers

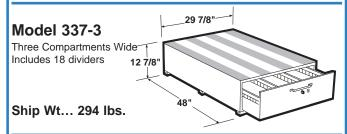
Ship Wt... 130 lbs.

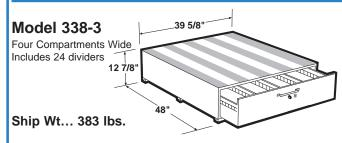


Model 336-3

Two Compartments Wide Includes 12 dividers





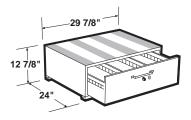


24" LONG, DEEP DRAWER UNITS

Each Drawer Compartment Measures: 9.75"W x 21"L x 8.5"D

Model 301-3

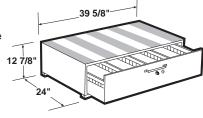
Three Compartments Wide Includes 9 dividers



Ship Wt...169 lbs.

Model 303-3

Four Compartments Wide Includes 9 dividers



Ship Wt...217 lbs.

DIVIDER ACCESSORIES

Model 300Ship Wt. 4 lbs For Model 304-3, 305-3, 306-3, 307-3, 308-3, 312-3. Model 302Ship Wt. 6 lbs.

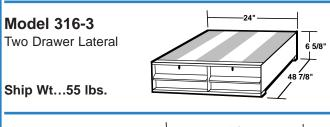
For Model 301-3, 303-3, 334-3, 335-3, 336-3, 337-3, 338-3.

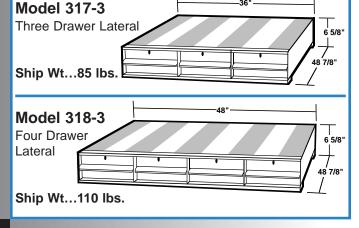
ITEMIZER® DRAWER UNITS weather quard.

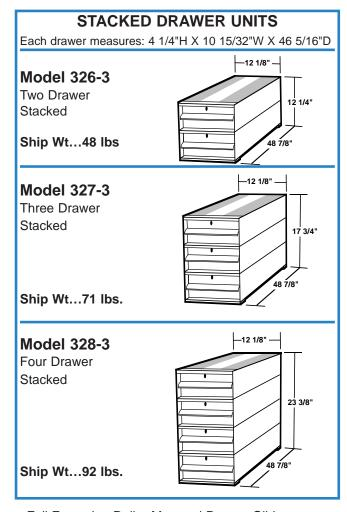


THE LIGHTWEIGHT STORAGE **SOLUTION FOR TOOLS AND SMALL PARTS**

LATERAL DRAWER UNITS Each drawer measures: 4 1/4"H X 10 15/32"W X 46 5/16"D Model 314-3 One Drawer Ship Wt...26 lbs.







- Full Extension Roller Mounted Drawer Glides.
- Light Weight All Aluminum Construction.
- Adjustable Drawer Dividers Included.
- Anti-Skid Deck Top.
- All Necessary Mounting Hardware And Instructions
- Drawers Will Support Up To 75 Pound Working Load.
- Each Drawer Is Provided With Individual Spring Latch.
- Locking Hole Provided For Locking Drawers With Padlocks (Not Included).
- Units May Be Stacked.



Above: Model 327-3 ITEMIZER® Drawer Unit



BED RAT® SLIDING PLATFORM

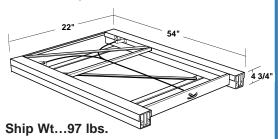
BED RAT®



All necessary hardware, including the 10" high steel side and back panels are included.

Model 3100

Designed for side door van applications. The Model 3100 is perfect for curb side loading and unloading.



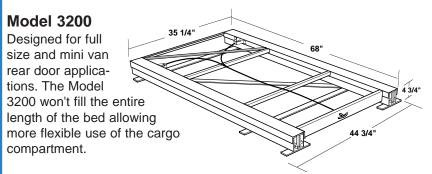
- BED RAT[®] Sliding Platforms come in four sizes to conveniently fit the type of work you do. Pick the model you want and cut the decking material to fit the width of your van.
- Rails are mounted on heavy duty ball bearing rollers that have been vibration tested for maximum loadability.
- Total load capacity with weight evenly distributed is 750 lbs.
- Features a full 70% extension.
- Decking material is not included. 3/4" plywood is recommended.



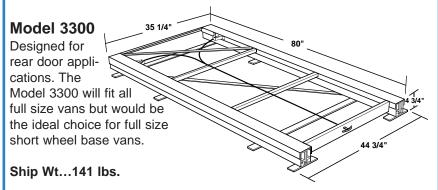
Above: Model 3100 BED RAT® Sliding Platform

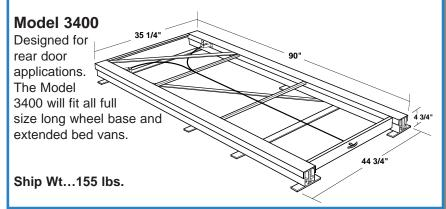


Above: Model 3400 BED RAT® Sliding Platform



Ship Wt...123 lbs.





DISTRIBUTED BY:





DO YOU WORK OUT OF A FULL SIZE OR MINI PICKUP?

CALL FOR FREE CATALOG

weather quard.

Truck Storage Equipment

DO YOU NEED SAFE SECURE STORAGE AT THE JOBSITE?

CALL FOR FREE CATALOG



Jobsite Storage Equipment

CALL TOLL FREE 1-800-456-7865

E-mail us at: info@knaack.com

Visit our ALL NEW WEBSITE at: www.weatherguard.com

WARRANTY

Our limited warranty guarantees that WEATHER GUARD® Products will be free from defects in material and workmanship for a period of two (2) years from the date of purchase by the original retail purchaser. Please call our customer service department toll free at **1-800-456-7865** with any questions or comments.

DO NOT use these products for storing or transporting flammables, explosives, hazardous materials or waste, such as gasoline, solvents, gun powder, dynamite, gases or any tanks, torches or gas powered equipment. These products are intended and safe for storing and transporting small tools and other noncombustible, non-flammable materials. Any modifications made to, or unintended use of these products may create a dangerous condition causing death, serious bodily injury or property damage.

NOTICE

Any modification or unintended use of these products shall immediately void all manufacturers warranties. Manufacturer disclaims all liability for injuries to persons or property resulting from any modification to, or unintended use of these products.

Designs are subject to change without notice. KNAACK, WEATHER GUARD, PACK RAT, ITEMIZER, RED TIPS on Ladder Racks, RED PUSHBUTTON on storage units, BED RAT, and WATCHMAN are U.S. registered trademarks of Knaack Manufacturing Company. EZ-GLIDE System is also trademarks of Knaack Manufacturing Company. KNAACK, WEATHER GUARD and PACK RAT are all registered trademarks of Knaack Mfg. Co. in Canada and U.K. KNAACK and WATCHMAN are registered trademarks and WEATHER GUARD is a trademark of Knaack Mfg. Co. in Australia. KNAACK, WATCHMAN and WEATHER GUARD are registered trademarks of Knaack Mfg. Co. in New Zealand. All rights reserved. WEATHER GUARD® products are protected by one or more of the following patents: U.S. 5145087, 5308126, 4509787, 4573731, 4618083, D-346355, D-346994, D-353574, 5829654; Canada 1218968, 1224230, 1235100 and U.K. 2233036; other patents pending.

KNAACK MANUFACTURING COMPANY

420 EAST TERRA COTTA AVENUE CRYSTAL LAKE, IL 60014 PHONE 815-459-6020, FAX 815-459-9097

